WAIKATO REGION

Quality of Life



Key highlights 2022

The 2022 Quality of life survey measures people's perceptions of several aspects related to quality of life.

A random selection of residents were invited to participate either online or via hardcopy questionnaire. The Waikato Survey was completed by 1,502 people aged 18 years and over between 28 March to 13 June 2022.



Rate their overall quality of life positively



Say their quality of life has improved compared with 12 months ago

Top 4 reasons for improvement

Financial wellbeing

Health and wellbeing

Work situation

Lifestyle

Top 4 reasons for decline

X Poor financial situation

Poor health and wellbeing

Impacts of COVID-19

X Lifestyle



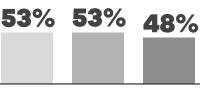
local area is a

great place to live



Are proud of how their city and local area looks and feels

Perceptions of issues in city/local area (% view as a problem in the last 12 month)



Limited parking Water

36%

Traffic congestion

Pollution

Noise

Air **Pollution**

Perceptions of housing (% strong agree or agree)

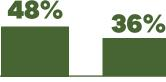








Use public transport weekly (or more often) Perceptions of public transport in local area (% strong agree or agree)



Easy to access

Affordable

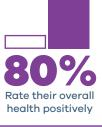
36%

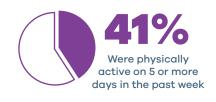
35%

Reliable

Frequent

Safe





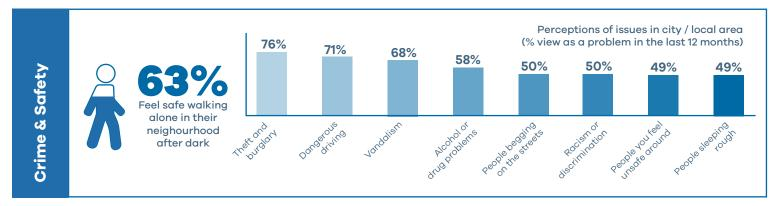


Always/most of the time experience stress with a negative effect



Have someone to rely on for practical support during a difficult time

WAIKATO REGION Quality of Life Key highlights 2022



Community, culture & social networks

Believe a sense of community in neighbourhood is important

73%

Feel a sense of community in their neighbourhood

57%

19%

Think there is a broad range of arts and artistic activities in their city/local area

Top 3 social networks and groups









Never or rarely feel isolated



Say cultural diversity makes their city/local area a better place to live

Economic wellbeing





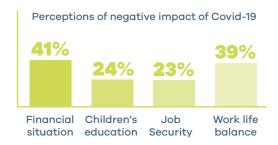
46%

36%

Have more than enough or enough income to cover costs of everyday needs

Have 'just enough' income to cover costs of everyday needs

npact of ovid-19



79%

Have made changes as a result of Covid-19 (of those that

result of Covid-19 (of those that owned a business the last two years) Permanently closed all or part of the business

Temporarily closed all or part of the business

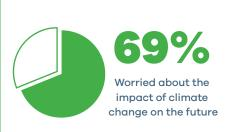
Permanently closed all or part of the business

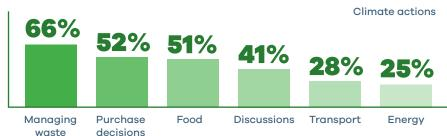
Reduced overhead costs

Decreased staff numbers or reduced hours

20% Terminated contracts with suppliers

Slimate





brocess formed 28%

Are confident in their local council's decision-making



31%

Believe the public has an influence on council decision-making

86% Rate their overall quality of life

positively



Say their quality of life has improved compared with 12 months ago

Top 4 reasons for improvement

- Financial wellbeing
- Health and wellbeing
- Work situation
 Lifestyle

for decline X Poor financial situation

Top 4 reasons

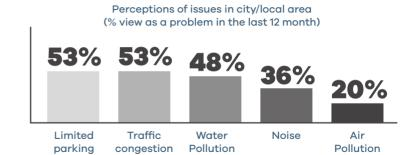
- X Poor health and wellbeing
 - Impacts of COVID-19
- X Lifestyle







Are proud of how their city and local area looks and feels





82% Home is suitable

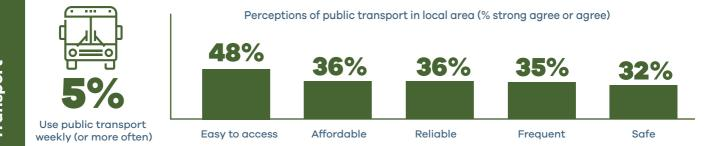


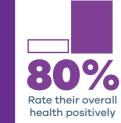
84% Live in suitable area



44%
Home is affordable











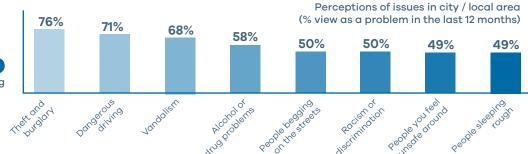
Always/most of the time experience stress with a negative effect

Have someone to rely on for practical support during a difficult time





63%
Feel safe walking alone in their neighourhood after dark



Believe a sense of community in neighbourhood is important

73%

Feel a sense of community in their neighbourhood

Think there is a broad range of arts and artistic activities in their city/local area

Top 3 social networks and groups





Never or rarely feel isolated



Say cultural diversity makes their city/local area a better place to live







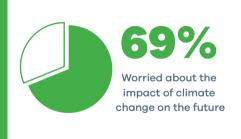
Have more than enough or enough income to cover costs of everyday needs

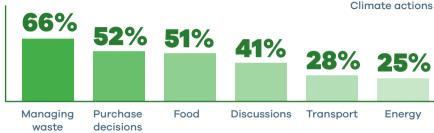
36%

Have 'just enough' income to cover costs of everyday needs











28%

Are confident in their local council's decision-making



31%

Believe the public has an influence on council decision-making